

Financial Data Summary Report

Week 5 (April 27, 2020) survey summary for the financial components

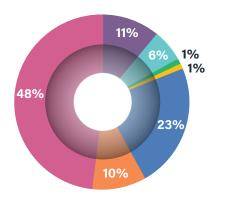
302 Total number of survey respondents. 57

North Carolina counties represented in the survey data. Number of healthcare specialties represented.

84%

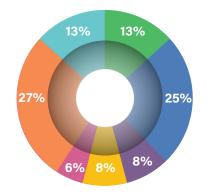
Percentage of the practices surveyed that are independently owned.

Did your practice apply for the 1st Round of funding through the PPP?



11%No my practice was not eligible
6%No my practice was not interested
1%No I didn't complete the application in time
1%Yes but my application was denied
23% ..Yes but I was told no funds were available
10% ...Yes but I never received a response
48% ..Yes and we received financial assistance

How much financial assistance did your practice receive from the PPP (1st Round)?



 13% ...\$0 to \$100,000

 25%...\$100,000 to \$200,000

 8%\$200,000 to \$300,000

 8%\$300,000 to \$400,000

 6%\$400,000 to \$500,000

 27%...More than \$500,000

 13% ...I choose not to answer

TOP FIVE

financial institutions applications were submitted through.

NUMBER ONE

First Citizens Bank

NUMBER TWO

SunTrust, now Truist

NUMBER THREE

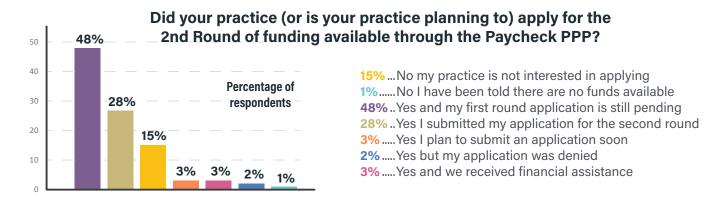
First Bank

NUMBER FOUR (tie)

Fidelity First National Bank Pinnacle

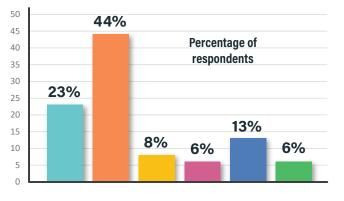
NUMBER FIVE (tie)

BB&T Southern Bank



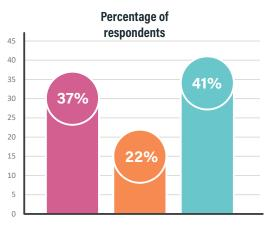
Financial Data Summary Report

Did your practice apply for the first round of funding available through the SBA Economic Injury Disaster Loan (EIDL) program?



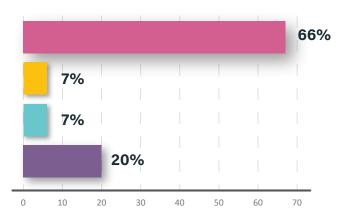
23% ...No my practice was not eligible
44% ...No my practice was not interested
8%No, application portal closed before application completed
6%Yes but we were told no funding was available
13% ...Yes but we never received a response
6%Yes and we received financial assistance

Does your practice intend to apply for the second round of SBA/EIDL Loans?



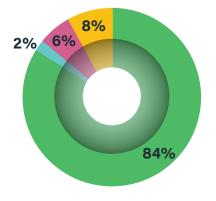
37%...No my practice is not interested22% ..Yes we will be applying for assistance41% ...Unsure

How much financial assistance did your practice receive from the EIDL (1st Round)?

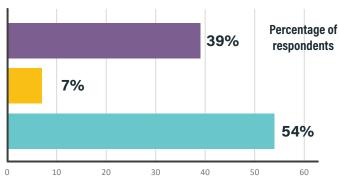


66% ...\$10,000 Emergency Advance Only 7%\$0 - \$100,000 7%\$100,001 - \$250,000 20% ... I choose not to answer this question

Has your practice applied for financial assistance from any other source?



84% ...No
2%Yes but we did not receive funding
6%Yes but we have not received a response yet
8%Yes and we received financial assistance

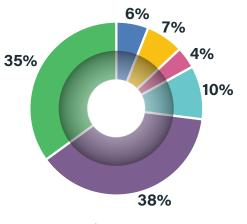


Have you reached out to your bank for support and have they been supportive?

39% ... Yes and we received financial assistance
7% Yes but we were denied funding
54% ... No we have not reached out

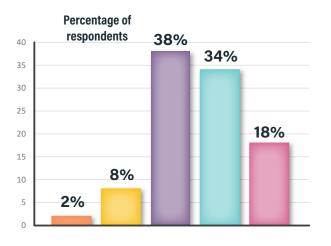
Financial Data Summary Report

If you did not apply and/or you did not/do not receive financial assistance from the PPP, EIDL, or other sources, when do you anticipate running out of sufficient funds for normal operations? (assuming today reflects the new normal)?



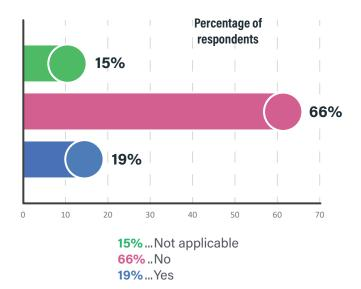
6% One week
7% Two weeks
4% Three weeks
10% ... Four weeks
38% ... Between four weeks and two months
35% ... More than two months

What does your practice revenue look like today compared to your normal (pre COVID-19) practice revenue?



2% No Change
8% Decrease of 25% or less
38% ... Decrease of 26% to 50%
34% ... Decrease of 51% to 75%
18% ... Decrease of more than 75%

Has your practice applied for an accelerated/ advance payment from CMS under the Accelerated and Advance Payment Program?



About the NCMGMA, NCMS and Curi Urgent Practice Data Survey

Each Monday, starting on March 29th, NCMGMA, NCMS and Curi distributed the same set of questions to a collective e-distribution list. During the fifth week of the survey (week of April 27th) a financial component was added.

The goal of the survey is to garner a weekly snapshot of North Carolina's healthcare practices as we move through the coronavirus pandemic. The information and data collected is being compiled and used anonymously to better understand the most acute and immediate needs, and to establish any trends to inform our policymakers on behalf of the physicians, PAs, practice administrators and the patients of North Carolina.

Thank you to all of our survey participants! You are helping us make sure healthcare's voice is being heard in the North Carolina legislature!